

874 Series Fuse, Lead-free 3.6×10 mm, Fast-Acting Fuse









Description

Single Pigtail Axial Lead 3.6 ×10mm Fast-Acting Fuse

Features

- Designed to UL/CSA 248 Standard
- Fast Acting, Ceramic body fuse in a compact package
- Single Pigtail Axial Lead format
- Pb-free, RoHS Compliant
- Available in ratings of 0.10 to 10 Amperes

Agency Approvals

Agency	Agency File Number	Ampere Range	
(UL)	E10480	0.100A - 10 A	

Applications

This space saving fuse is ideally suited for lighting, power supply, and adapter applications.

Additional Information







Electrical Characteristics

% of Ampere Rating	OpeningTime
100%	4 hours, Minimum
200%	5 seconds, Maximum

Electrical Characteristics

	Ampere Rating	Voltage Rating	Interrupting Rating	Nominal Cold	Nominal Melting I ² t (A ² sec)	Agency Approvals
Amp Code	(A)	(V)		Resistance (Ohms)		(IL)
.100	0.100	250		3.000	0.0010	X
.125	0.125	250		2.0600	0.0039	X
.200	0.200	250		0.9200	0.0066	X
.250	0.250	250		0.6580	0.030	X
.300	0.300	250		0.4350	0.039	X
.400	0.400	250		0.3655	0.0578	X
.500	0.500	250		0.2964	0.078	X
.600	0.600	250		0.2667	0.100	X
.750	0.750	250		0.2130	0.128	X
.800	0.800	250		0.1600	0.215	X
001.	1.00	250		0.0860	0.406	X
01.5	1.50	250		0.0563	0.974	X
01.6	1.60	250	50A @ 250 VAC	0.0525	0.973	X
002.	2.00	250		0.0400	1.812	X
02.5	2.50	250		0.0329	2.675	X
3.15	3.15	250		0.0216	5.904	X
004.	4.00	250		0.0195	10.03	X
04.5	4.50	250		0.0146	14.42	X
005.	5.00	250		0.0139	14.58	X
006.	6.00	250		0.0111	23.08	X
06.3	6.30	250		0.01074	22.90	Х
06.5	6.50	250		0.0100	35.24	X
007.	7.00	250		0.0099	36.90	X
008.	8.00	250		0.0087	75.63	Х
010.	10.00	250		0.0066	70.10	Х

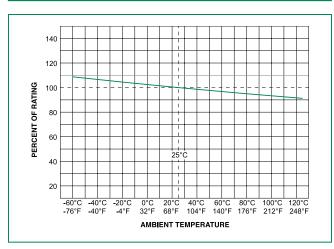
Note: Cold resistance measured at less than 10% of rated current at 23°C.

Specifications are subject to change without notice. Application testing is strongly recommended.

^{© 2015} Littelfuse, Inc.



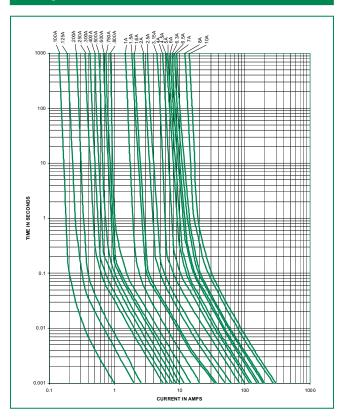
Temperature Re-rating Curve



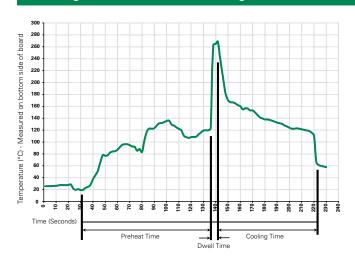
Notes:

Rerating depicted in this curve is in addition to the standard derating of 25% for continuous operation.

Average Time Current Curves



Soldering Parameters - Wave Soldering



Recommended Process Parameters:

Wave Parameter	Lead-Free Recommendation		
Preheat:			
(Depends on Flux Activation Temperature)	(Typical Industry Recommendation)		
Temperature Minimum:	100°C		
Temperature Maximum:	150°C		
Preheat Time:	60-180 seconds		
Solder Pot Temperature:	260°C Maximum		
Solder DwellTime:	2-5 seconds		

Recommended Hand-Solder Parameters:

Solder Iron Temperature: 350°C +/- 5°C Heating Time: 5 seconds max.

Note: These devices are not recommended for IR or Convection Reflow process.



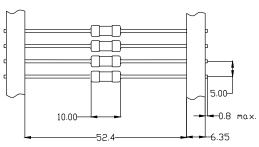
Product Characteristics

Materials	Body: Ceramic Cap: Nickel Plated Brass Tin Plated Copper		
Terminal Strength	MIL-STD-202, Method 211, Test Condition A		
Solderability	MIL-STD-202, Method 208		
Product Marketing	Body: Brand Logo, Current Rating Characteristic "F", Agency approval marks		
Packaging	Bulk (1000 pcs/pkg) Tape & Reel (1000 pcs/reel)		

Operating Temperature	-55°C to 125°C	
Thermal Shock	MIL-STD-202, Method 107 Test Condition B3 (5 cycles -65°C to +125°C)	
Vibration	MIL-STD-202, Method 201 (10-55 Hz)	
Humidty	MIL-STD-202, Method 106, High Humidity (90-98%RH), Heat (65°C)	
Salt Spray	MIL-STD-202, Method 101, Test Condition B	

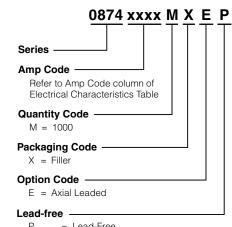
Dimensions

ø3.6 Ø0.6 [0.100A-7A] Ø1.0 [8A-10A]



All dimensions in mm

Part Numbering System



P = Lead-Free

Others = Special Options Please call Littelfuse for detail

Packaging					
Packaging Option	Packaging Specification	Quantity	Quantity & Packaging Code	Taping Width	
874 Series					
Bulk	Bulk	1000	MXE	N/A	
Tane and Reel	FIΔ 296	1000	MRET1	T1 = 52mm (2.062")	